## **ASC** Transformation

Commissioning Event for Kent Registered Managers





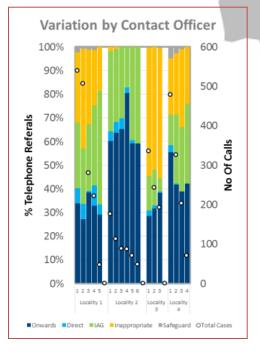


Additional 3,600 users/yr receiving PIRs

Additional 2,000 users/yr receiving telecare

Additional 3,500 users/yr receiving enablement

- 23% reduction in staffing spend
- 70% reduction in assessment lead time
- 60% reduction in overdue reviews



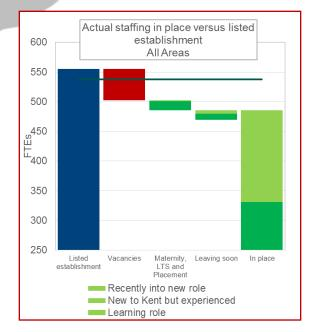
**Homecare Rationalisation** 

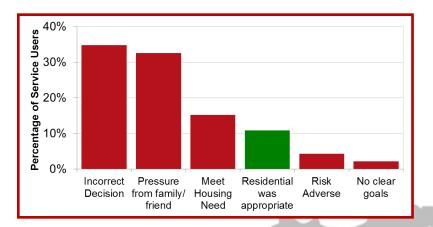
**Care Pathways** 

**Area Teams Optimisation** 

Phase 1 £30m

Consistency is central to the transformation approach





#### **OPPD Phase 2**

**Demand Management** 

**Enablement** 

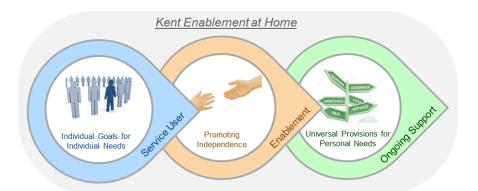
**Acute Demand** 

**Homecare Rationalisation** 

**Care Pathways** 

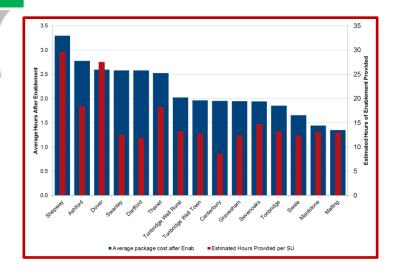
**Area Teams Optimisation** 

Phase 1 £30m

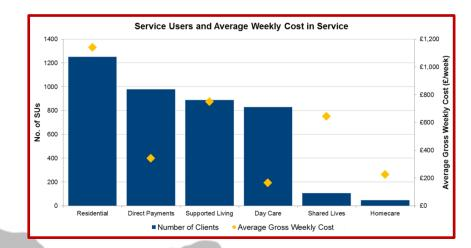




#### ... managing demand



#### ...building upon previous successes



Includes LD projects
Alternative Models of Care
Shared Lives
Care Pathways

Partnership Strategy for Learning Disability in Kent. 2012 - 2015 **Demand Management** 

**Enablement** 

**Acute Demand** 

**Homecare Rationalisation** 

**Care Pathways** 

**Area Teams Optimisation** 

Phase 1 £30m

Phase 2

£13m



### ...it's getting tougher

Includes LD projects
Alternative Models of Care
Shared Lives
Care Pathways

Demand Management

Acute Demand

Homecare Rationalisation

Care Pathways

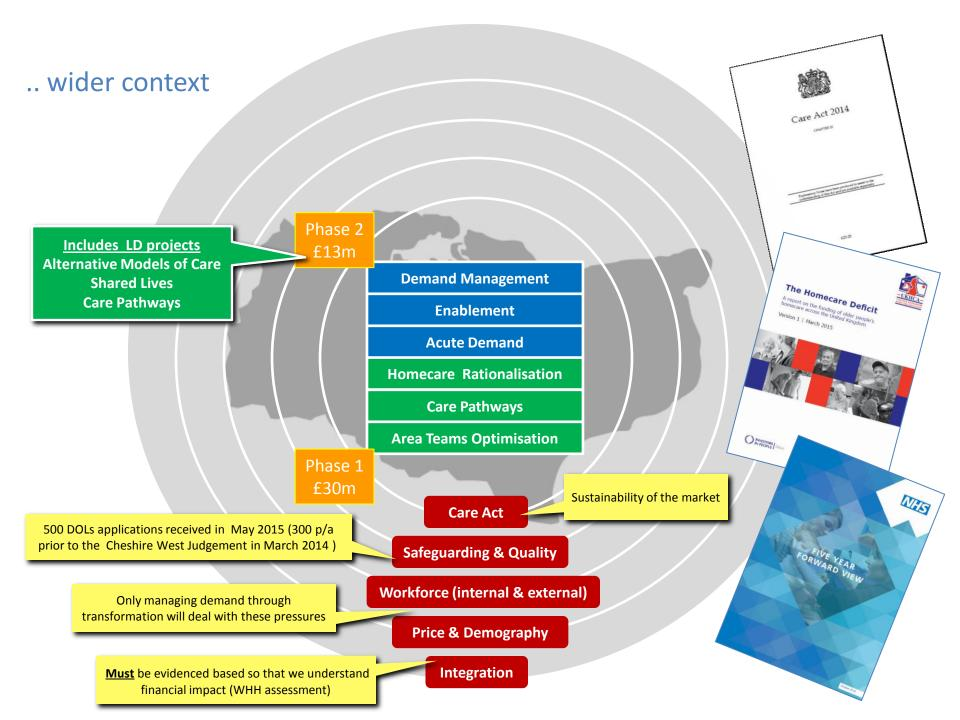
Area Teams Optimisation

Phase 1
£30m

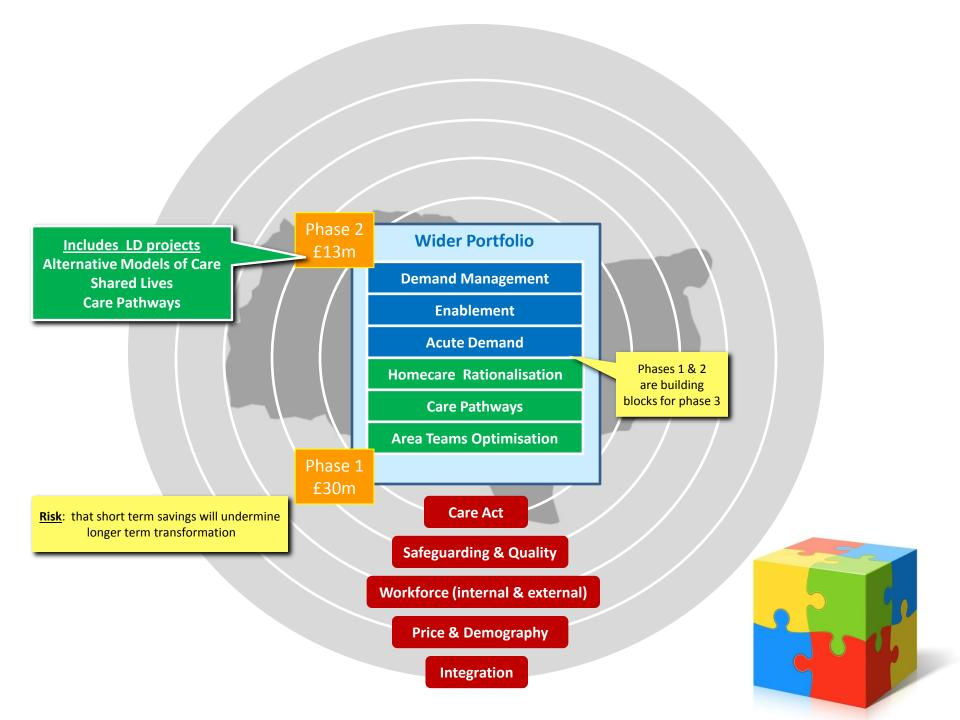


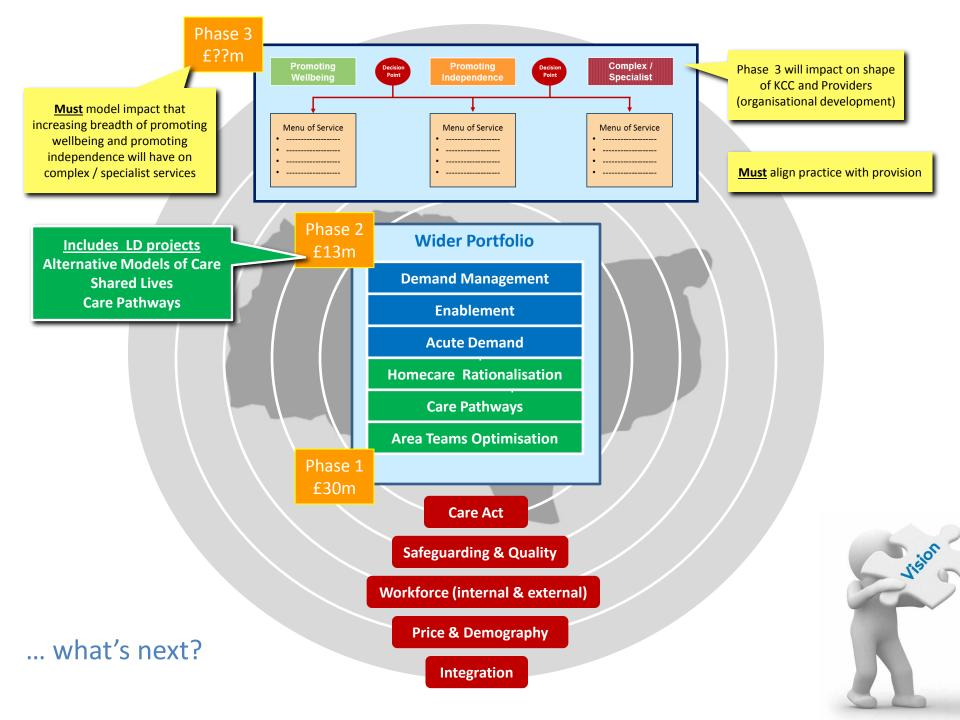












# thank you





